









8 Lombard Close GLEBE NSW

Stylishly appointed throughout, this wide fronted terrace enjoys a quiet cul-de-sac position just moments from the vibrant heart of Glebe. It has been cleverly designed to provide private, leafy, family oriented living spaces with generous proportions, quality fittings and a layout that offers easy indoor and outdoor entertaining.

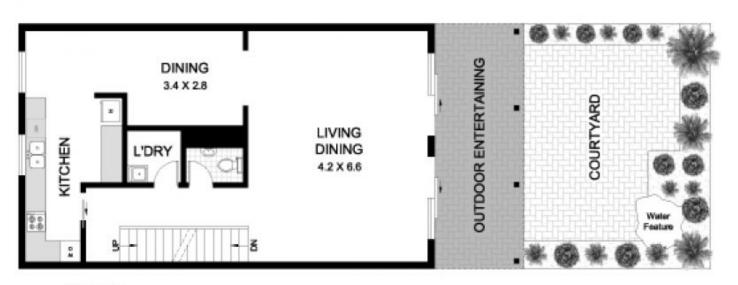
- *Torrens title, Mirvac built terrace home
- *Large open design with lounge and dining areas
- *Leafy garden retreat and entertainment space
- *Spacious master bedroom with en-suite and city view balcony
- *Double garaging with internal access plus storeroom
- *Stroll to village cafes, waterfront parks and light rail

3 😕 2 🔓 2 🖨

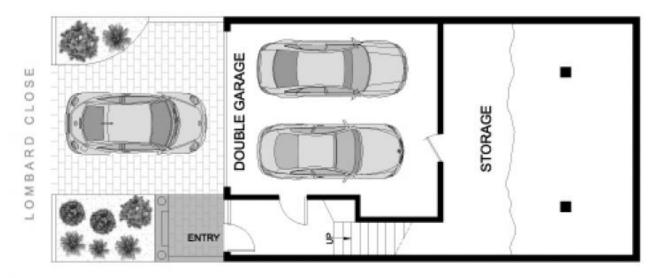
Type : House Land Size : 170 sqm

View: https://www.gwre.com.au/8065539





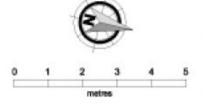
LEVEL 1



GROUND

This plan is for illustrative purposes only and dimensions are approximate. It does not constitute part of any legal document or commercial contract for the sale or lease of this property.





8 LOMBARD CLOSE GLEBE